


Siniga Island

The Sobha Way

The Sobha way

Sobha Realty redefines the concept of luxury residential living with a repertoire of real estate projects across Dubai.

Pioneering the 'Backward Integration' model in real estate, Sobha Realty employs in-house mastery to create a unique offering of fine living that extends beyond the customer's expectations.



Backward Integration

The foremost backward integrated company known in the world with all the key competencies and in-house resources to deliver a project from conceptualization to completion ensuring:

Timely Delivery Unmatched Quality

SOBHA SINIYA ISLAND SOBHA SINIYA ISLAND



WE NOTICE THE SMALLEST DETAILS.

So you wont have to.

Art of the detail

At Sobha, we don't exceed international building standards, we define them.






A pristine paradise where nature flourishes in its purest form, weaving a tapestry of untouched beauty that captivates the soul.

Where each vista offers a glimpse into a world unrivalled in its serenity and natural majesty.



LIVE THE ISLAND LIFE



Experience the captivating allure of secluded beaches and serene sunsets, where the gentle lull of waves soothes your soul.


Imagine strolling barefoot on soft, white sand as the waves create a symphony of soothing melodies, offering a sensory escape unlike any other.

WELCOME TO SOBHA SINIYA ISLAND

A timeless sanctuary, inviting adventurers to forge their own path and uncover the treasures hidden within its untouched depths.


Sobha Siniya Island presents a harmonious blend of luxury and nature, featuring exquisite villas, waterfront mansions, apartments and resorts. Unparalleled comfort amidst picturesque natural landscapes awaits your discovery.

Sobha Siniya Island seamlessly blends the tranquillity of untouched natural beauty with the vibrant pulse of UAE's cosmopolitan life. Here, you can savour a life of peaceful seclusion while remaining effortlessly connected to the exhilarating energy of the city.



DISCOVER YOUR NATURAL HABITAT

Sobha Siniya Island stands as one of UAE's precious natural gems waiting to be explored. Cocooned by the azure waters of the Persian Gulf, this island boasts diverse habitats ranging from pristine white sand beaches to lush mangroves decorated by a rich tapestry of unique wildlife including gazelles, oryx, flamingos and rare turtles.





A TIMELESS QUALITY


Sobha Siniya Island is a captivating destination that harmoniously blends history and ecology, offering a glimpse into the past while embracing the present.

Once adorned with an Eastern Christian Monastery and Bishop's Palace, it holds the prestigious title of being the oldest pearl fishing town in the Persian Gulf which is of great archaeological significance.

SOBHA SINIYA ISLAND



Sobha Siniya Island awaits just a 50 minute drive from Dubai or 30 minutes from Sharjah & 10 minutes from Al Marjan Island making it a haven that is accessible yet tucked away.



COMMUNITY

YOUR HOME; A NATURAL PARADISE

Sobha Siniya Island calls to those with a discerning taste for serenity and adventure alike. Here, lush mangroves merge seamlessly with pristine beaches, creating a sanctuary where wildlife flourishes and water activities abound.





COMMUNITY

Embrace the opportunity to reside amidst galloping gazelles under skies kissed by flamingos. Witness rare turtles making their way to the sea, while oryx greet you gracefully in your own backyard.

22 SOBHA SINIYA ISLAND SOBHA SINIYA ISLAND 23



RESORT




RESORT



Discover a place where every day feels like a retreat enveloped in nature's embrace, tailored for those who appreciate the finer aspects of a resort lifestyle.

A HAVEN WHERE EVERY COMFORT IS INDULGED

GOLF COURSE



BLENDING RECREATION WITH NATURE'S BEAUTY Picture a lush golf course framed with swaying trees serenaded by the gentle rhythms of the waves while the vast open sea paints a breathtaking backdrop.

Sobha Siniya Island, where the 18-hole golf course becomes an integral part of the island lifestyle.

MARINA LIFE MARINA LIFE


LIFE BY THE SEA

Sobha Siniya Island, where the shimmering horizon stretches endlessly.




A bustling maritime haven where boat enthusiasts and coastal dwellers come together to embrace a lifestyle enriched by nautical adventures. Along the boardwalk, charming cafes, restaurants and vibrancy of the electric nightlife truly invigorate every desire, creating a dynamic atmosphere.





PRIVATE BEACH





STEP INTO YOUR PRIVATE PARADISE

Experience coastal charm amidst the abundant amenities of Sobha Siniya Island, where luxury and island living harmoniously blend into everyday life.









VILLAS

YOUR SANCTUM BY THE SEA

Your own personal island paradise where every sunrise and sunset paints the skies with hues of tranquillity.

Sobha Siniya Island, where the luxurious sea facing villas offer exclusive access to the boardwalk and picturesque views of the lagoon waterfront.





APARTMENTS

APARTMENTS

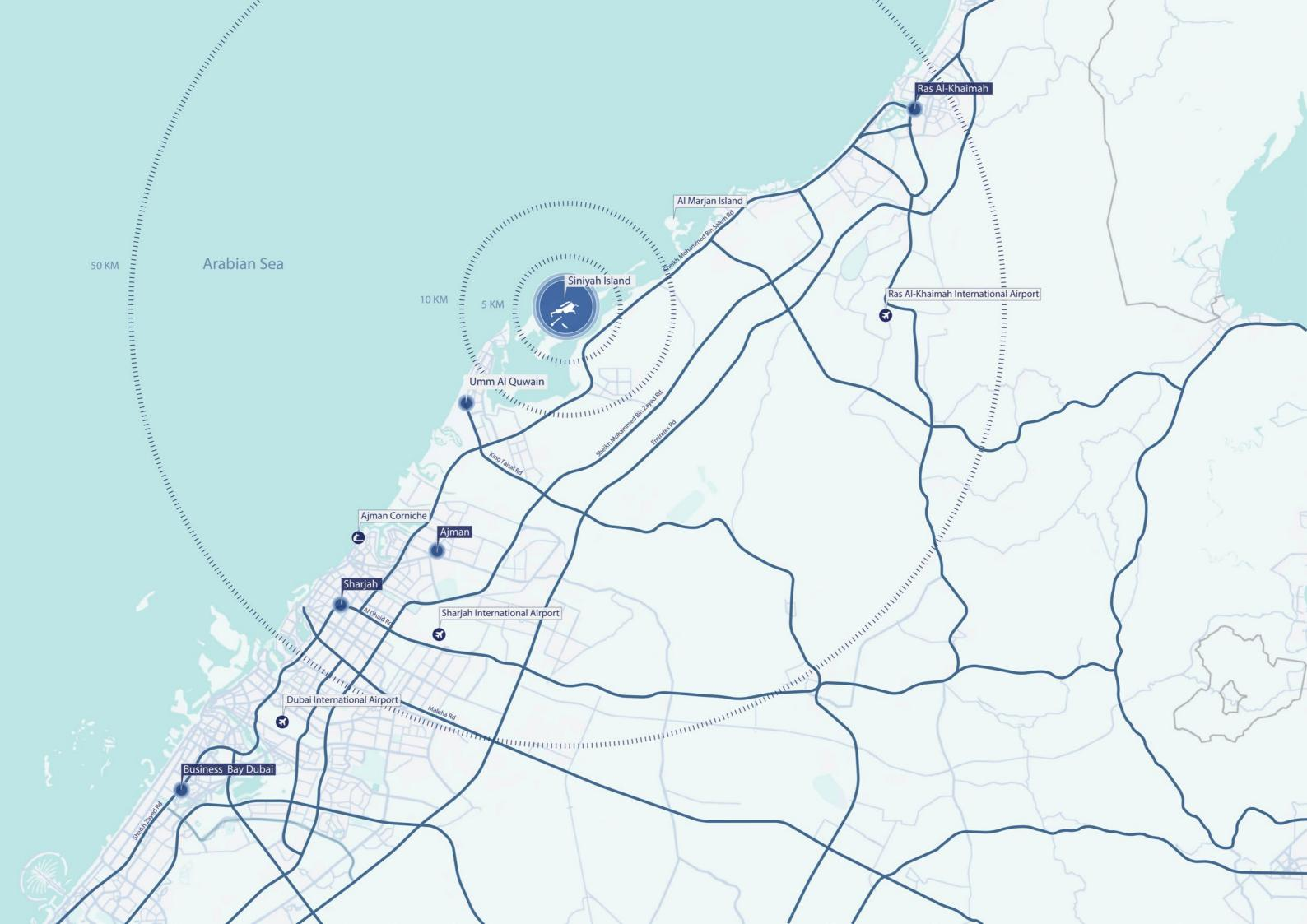
LIVE AMONGST THE CHOSEN FEW



Embrace the enchanting allure of island living in the luxurious sea facing apartments.


Sobha Siniya Island, where every residence boasts panoramic views of the sparkling ocean and invite you to indulge in the ultimate island escape.






Siniga Toland

MASTER PLAN









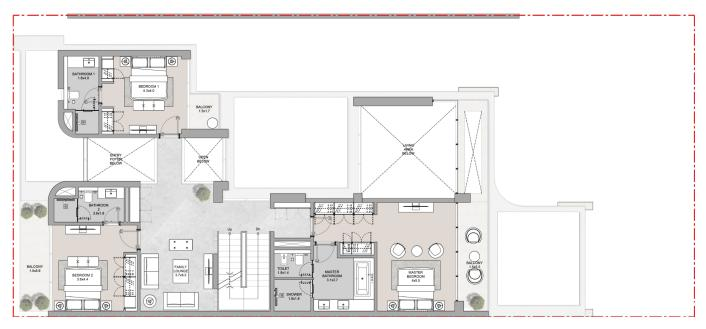
Plot Area

Saleable Area 60.84 sq.m 447.30 sq.m 036.82 sq.ft 4,814.70 sq.ft

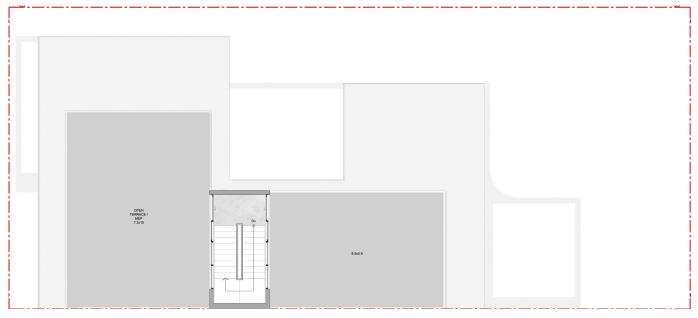
Min 533.47 sq.m Max 560.84 sq.m Min 5,742.26 sq.ft Max 6,036.82 sq.ft



Ground Floor



First Floor



Terrace Floor

Plot No.

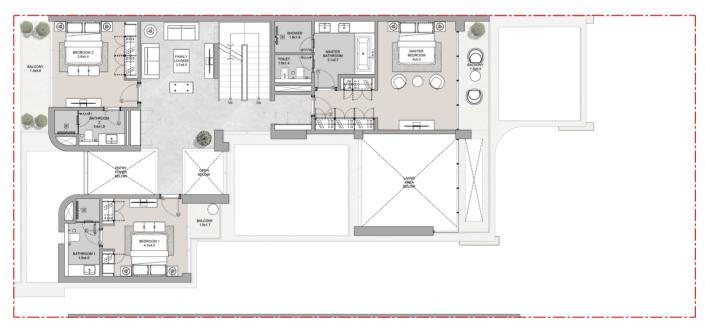
Min 538.34 sq.m

Min 5,794.66 sq.ft Max 5,951.29 sq.ft

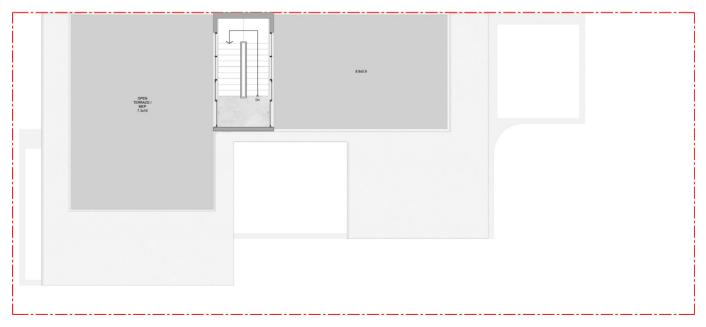
447.30 sq.m 4,814.70 sq.ft



Ground Floor



First Floor



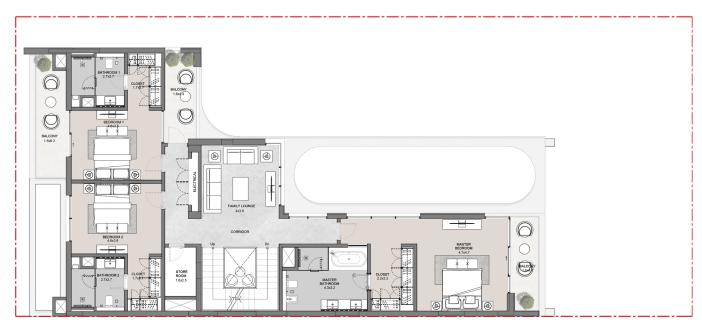
Terrace Floor

GENERAL DISCLAMMER PLOT PROFILE GARBAGE FOOM & SYMMMING POOL PRAMATERS MILL LARP (FROM PLOT TO PLOT THE ABOVE AS SHOWN IN THE PLANS ARE INDICATIVE FLANS, DETAILS AND LINT OPENITATION INCLUDED ARE INDICATIVE ONLY AND ARE SUBJECT TO CHANGE BY THE DEVELOPER/SELLER ATTS SOLD EDSCRETON WITHOUT NOTCE ANDOOR LINEARLY ALL MAKES, NOLIMON FEATURES, PINSHES, FURNISHINGS, VEW AND SCALE ARE ILLUSTRATIVE ONLY FINAL AREAS, ORIENTATION DIMENSIONS, LAYOUT AND MATERIALS MAN OFFER FROM THOSE STATED.

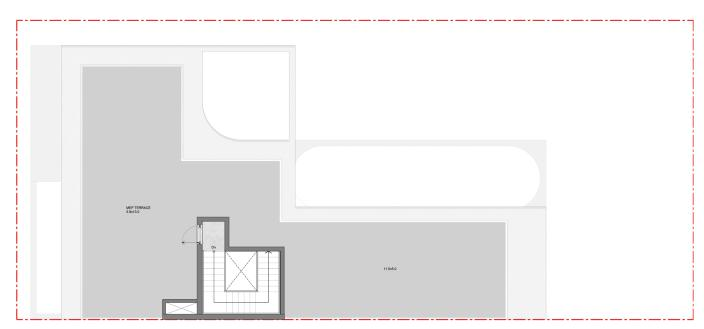
Min 542.46 sq.m Max 830.02 sq.m Min 5,839.03 sq.ft Max 8,934.24 sq.ft 449.30 sq.m 4,836.22 sq.ft



Ground Floor



First Floor



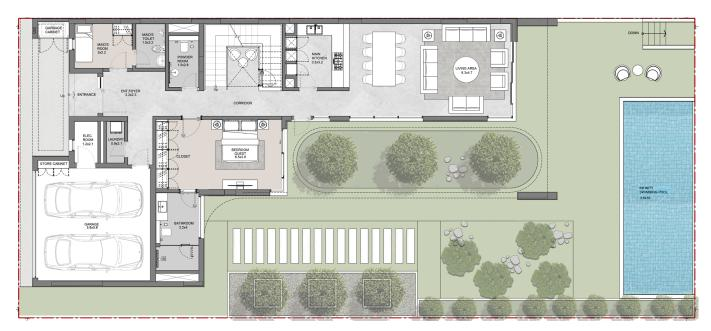
Terrace Floor

GENERAL DISCLAMER PLOT FRONLE GARBAGE FOOM & SMIMMING POOL PRAMETERS WILL WAY FROM PLOT TO PLOT THE ABOVE AS SHOWN IN THE FLANS ARE ROUGATIVE. PLANS DETAILS AND UNIT ORENTATION INCLUDED ARE INDICATIVE OWN.Y AND ARE SUBJECT TO CHAMBE BY THE DEVELOPERSELLER ATT IS SCLE DESCRIPTION WITHOUT MOTION CAN DOCUMENT LAMBES IN CULDING PETURES PRINSHES, FUNNISHINGS, VEW AND SOLE A RELILLISTRATIVE OWN.Y FINAL AREAS, CRIENTATION, DIMENSIONS LAYOUT AND MATERIALS MOT PETER PRIOR THOSE STATED.

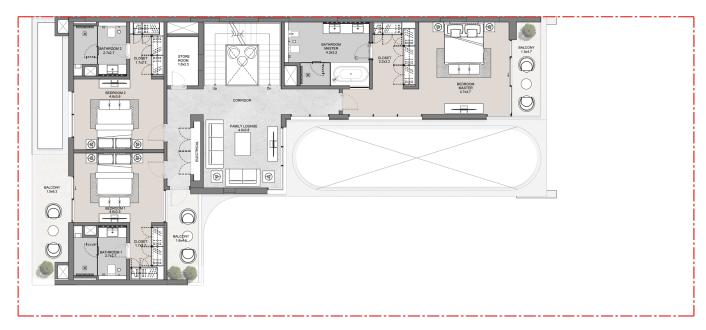
Plot No.

Plot Area

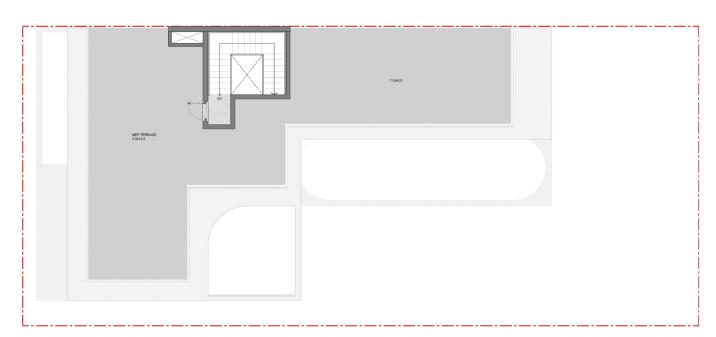
Min 542.45 sq.m Max 542.97 sq.m Min 5,838.88 sq.ft Max 5,844.53 sq.ft Saleable Area 449.30 sq.m 4,836.22 sq.ft



Ground Floor



First Floor



Terrace Floor

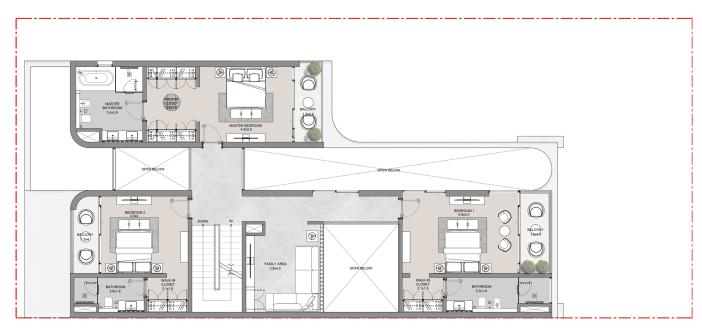
GENERAL DISCLAMEN PLOT PROFILE, GARBAGE HOOM AS SYMMINIS POOL PRAYED. HES WILL VARY PHOM PLOT TO PLOT. THE ABOVE AS SYMON IN THE PLAYS ARE NIDICATIVE PLANS, DETAILS AND UNIT ORIENTATION INCLUDED ARE NIDICATIVE ONLY AND ARE SUBJECT TO CHANGE BY THE DEVELOPER/SELLER ATT ISS CLE DISCRETION WITHOUT NOTCE AND/OR HABILTY. ALL IMAGES, INCLUDING FEATURES FINISHES, FURNISHINGS, VIEW AND SCALE ARE ELUSTRATIVE ONLY. FINAL AREAS, ORIENTATION, DIMENSIONS, LAYOUT AND MATERIALS MAY DIFFER FROM THOSE STATED.

Min 542.50 sq.m Max 849.05 sq.m Min 5,839.39 sq.ft Max 9,139.12 sq.ft

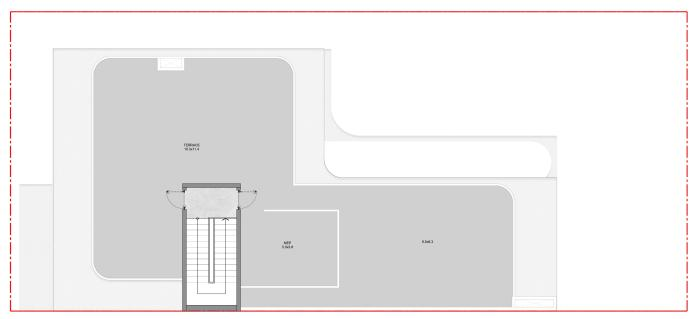
484.90 sq.m 5,219.42 sq.ft



Ground Floor



First Floor



Terrace Floor

Plot No.

Plot Area

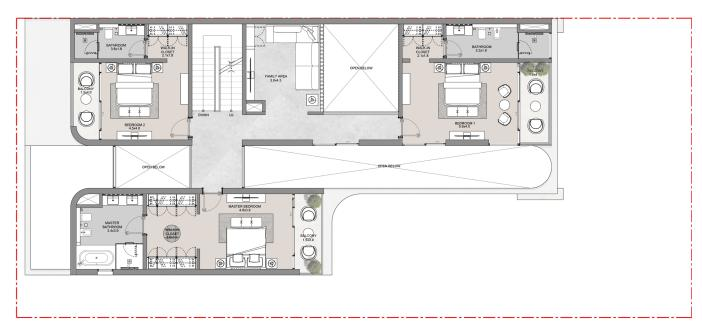
Min 542.50 sq.m Min 5,839.42 sq.ft Max 7,986.56 sq.ft

Max 741.98 sq.m

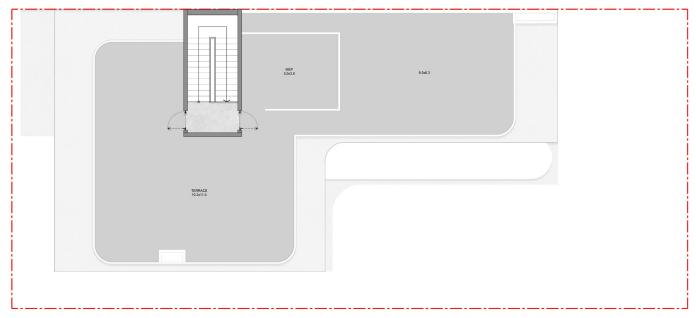
Saleable Area 484.90 sq.m 5,219.42 sq.ft



Ground Floor



First Floor



Terrace Floor

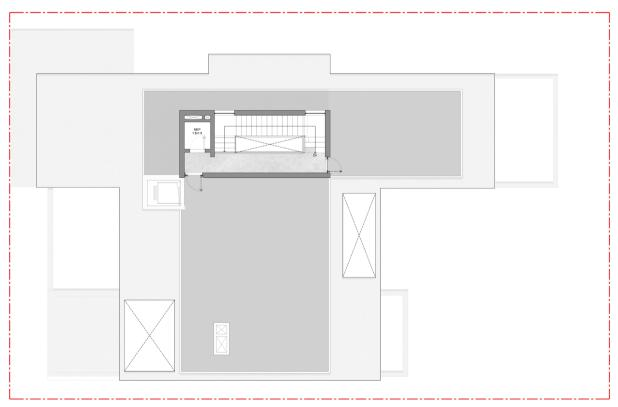
Plot No.



Ground Floor

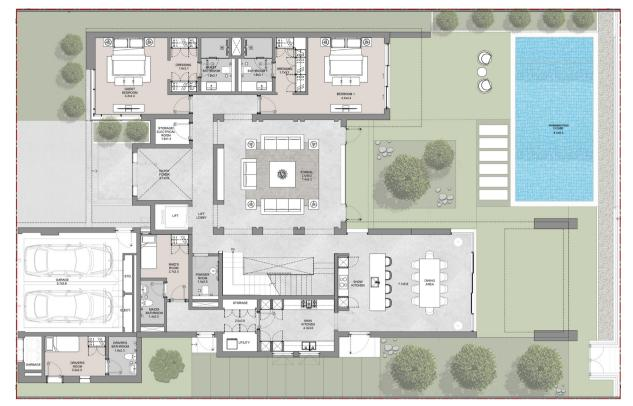


First Floor



Terrace Floor

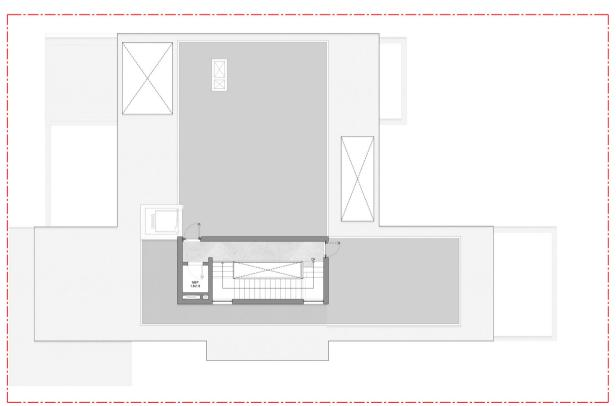
Saleable Area 673.10 sq.m 7,245.19 sq.ft



Ground Floor



First Floor



Terrace Floor

Plot Area

Min 821.58 sq.m Max 1,216.92 sq.m Min 8,843.41 sq.ft Max 13,098.85 sq.ft Saleable Area

688.70 sq.m 7,413.10 sq.ft



Ground Floor



First Floor



Second Floor

GENERAL DISCLAMER PLOT ROPILE, CARRACE POCOM A SYMMINING POOL PROAMETERS WILL WAY FROM PLOT TO PLOT THE ADDRY AS SYMMIN IN THE PLANS ARE INDICATIVE PLANS, CETALIS, AND INTO ORBITATION WICLUSED ARE RIDICATIVE ONLY AND ARE SURECT TO CHANGE BY THE DEVELOPENS LLER AT ITS SCALE SOSCETON WITHOUT HOTO EARIOR MAINTY ALL IMAGES, INCLINING FEATURES, FROME FURNISHING VIEW AND SCALE ARE FLUSTRATIVE ONLY. FINAL APEAS, ORIENTATION, DIMENSIONS, LAYOUT AND MATERIAL SWAN PEFFER PICH, THEN FESTETP. Min 822.37 sq.m Min 8,851.94 sq.ft

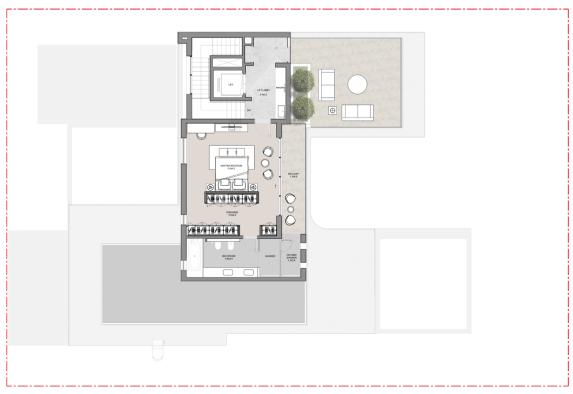
Max 1,044.53 sq.m Max 11,243.21 sq.ft Saleable Area 688.70 sq.m 7,413.10 sq.ft



Ground Floor



First Floor



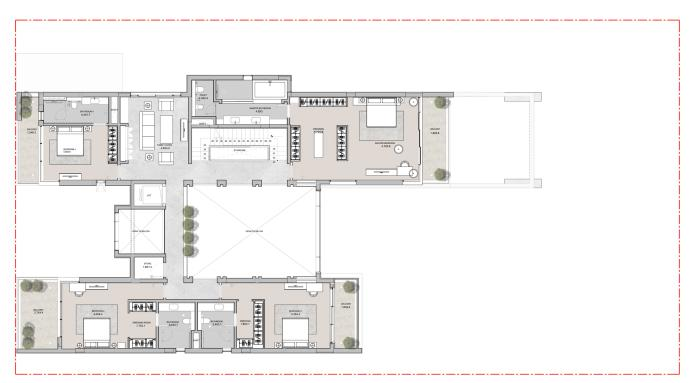
Second Floor

GENERAL DISCLAIMER PLOT PROFILE, GARBAGE ROOM & SWIMMING POOL PARAMETERS WILL WARY FROM PLOT TO PLOT. THE ABOVE AS SHOWN IN THE PLANS ARE INDICATIVE, PLANS, DETAILS AND UNIT ORBITATION INCLIDED ARE INDICATIVE ONLY AND ARE SHIDELED TO CHANGE FOR THE DEVEL OPPRISELLER AT ITS SOLE DISCRETION WITHOUT NOTICE AND/OR LINBILITY. ALL MAGES INCLIDIONS FATTRESS, PINNISES, TRINISHINGS, WEW AND SOLELA ARE LISTSTANCE ONLY. PINNISHINGS, WERE ONLY BOOK LINGUIT.

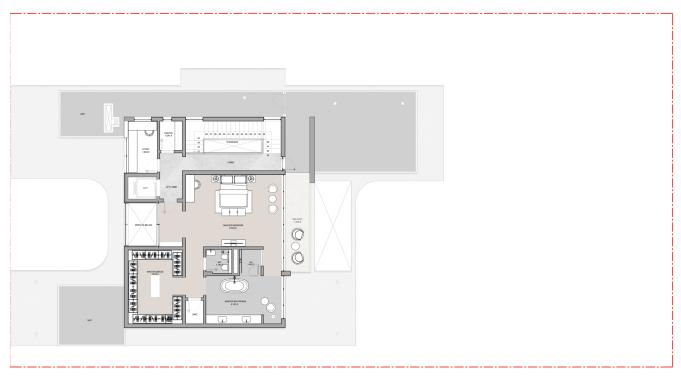
Min 971.58 sq.m Max 1,457.43 sq.m Min 10,458.04 sq.ft Max 15,687.67 sq.ft 909.30 sq.m 9,787.62 sq.ft



Ground Floor



First Floor



Second Floor

GENERAL DISCLAIMER PLOT PROFILE GARBAGE ROOM & SWIMMING POOL PARAMETERS WILL VARY FROM PLOT TO PLOT. THE ABOVE AS SHOWN IN THE PLANS ARE INDICATIVE, PLANS, PLETALS AND LINI CRIENTATION INCLUEDED ARE INDICATIVE ONLY AND ARE SUBJECT TO CHANGE BY THE OEVELOPERISELLE ATTIS SOLE DISCRETIONATION OF THE OTHER PROFILES THE AREA SHOULDING FEATURES, PRIVATE PURPOSHINGS, VEN AND SCALE ARE LILUSTRATIVE ONLY. PLAN ALFRAS OR RETINITION LOMINISORIS, LAVOUR THE PURPOSHINGS, VEN AND SCALE ARE LILUSTRATIVE ONLY. PLAN ALFRAS OR RETINITION. DIMINISORIS, LAVOUR THE PURPOSHINGS VEN AND SCALE ARE LILUSTRATIVE ONLY. PLAN ALFRAS OR RETINITION. DIMINISORIS, LAVOUR THE PURPOSHINGS VEN AND SCALE ARE LILUSTRATIVE ONLY. PLAN ALFRAS OR RETINITION. DIMINISORIS LIVED THE PURPOSH OF THE



