





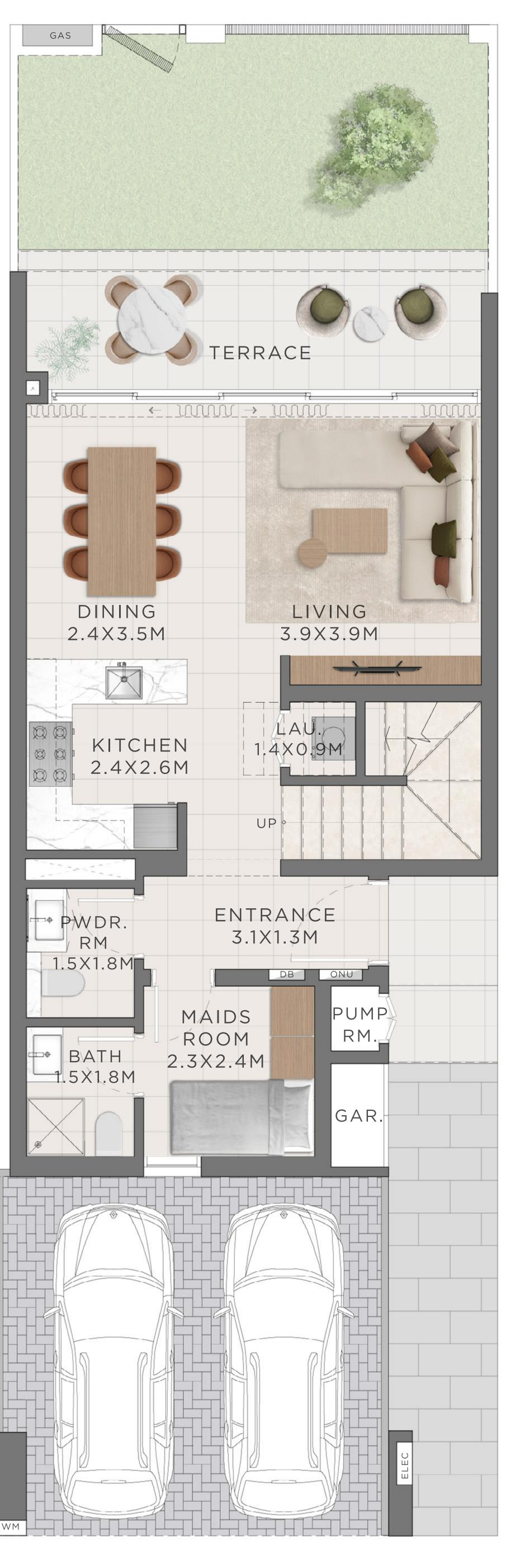
JADE 3 BEDROOM I A

UNIT	TOTAL	AREA
4 PLEX - TH 02	2131.90 SQFT	198.06 SQM
6 PLEX - TH 02	2158.48 SQFT	200.53 SQM
6 PLEX - TH 04	2149.98 SQFT	199.74 SQM
8 PLEX - TH 02	2158.38 SQFT	200.52 SQM
8 PLEX - TH 04	2150.20 SQFT	199.76 SQM
8 PLEX - TH 06	2149.77 SQFT	199.72 SQM

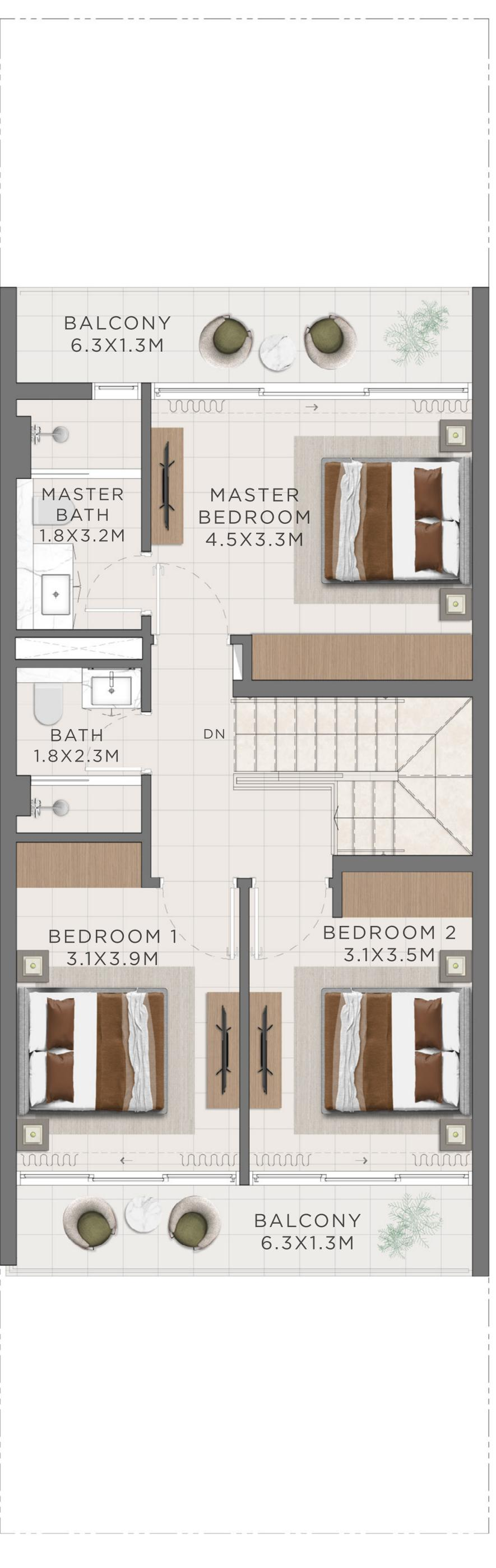


KEY PLAN

FLOOR PLAN 1. All dimensions are in imperial and metric, and measured from core to change without notice, at developer's absolute discretion. 4. Actual area may vary from the stated area. 5. Drawings not to scale. 6. All images used are for illustrative purposes only and do not represent the actual size, features, specifications, at it's absolute discretion, without any liability whatsoever.



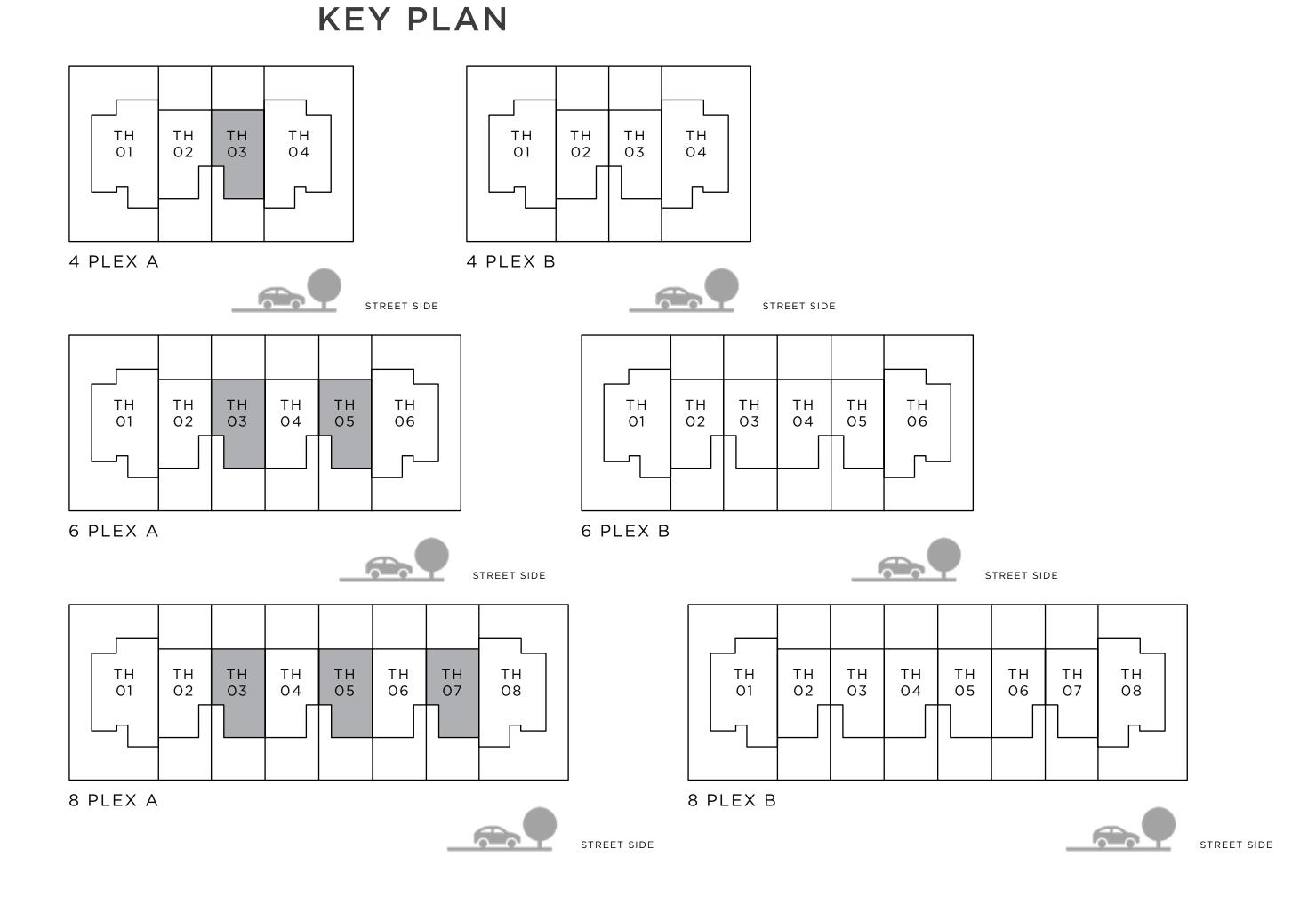
GROUND FLOOR







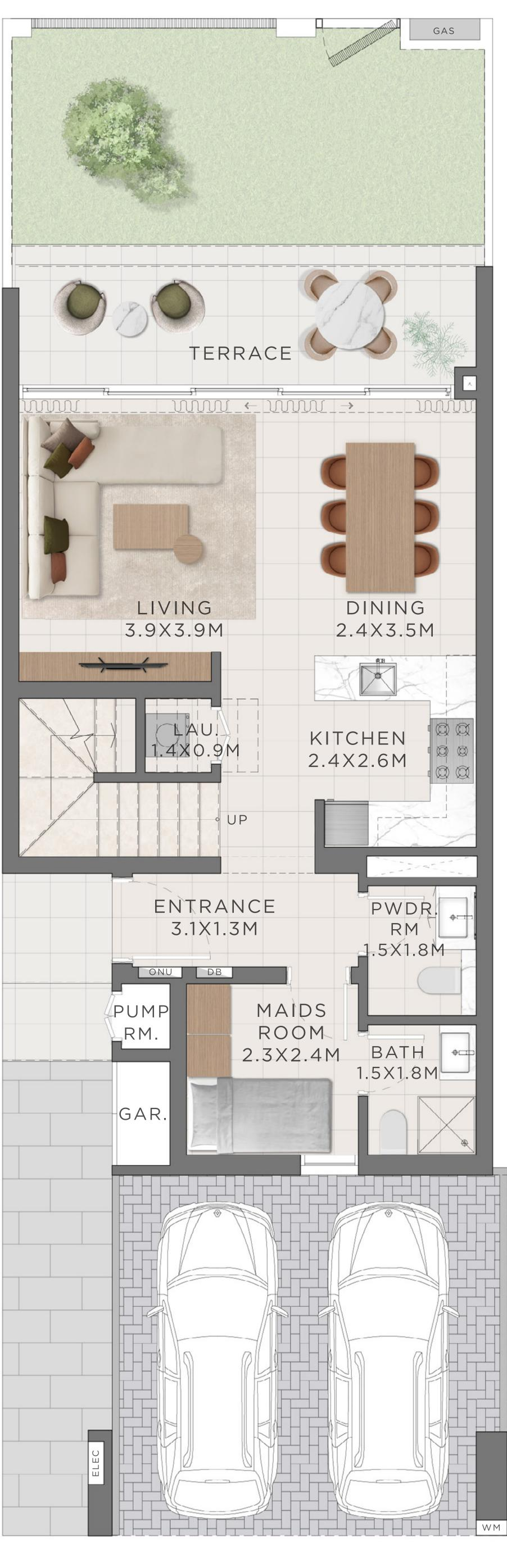




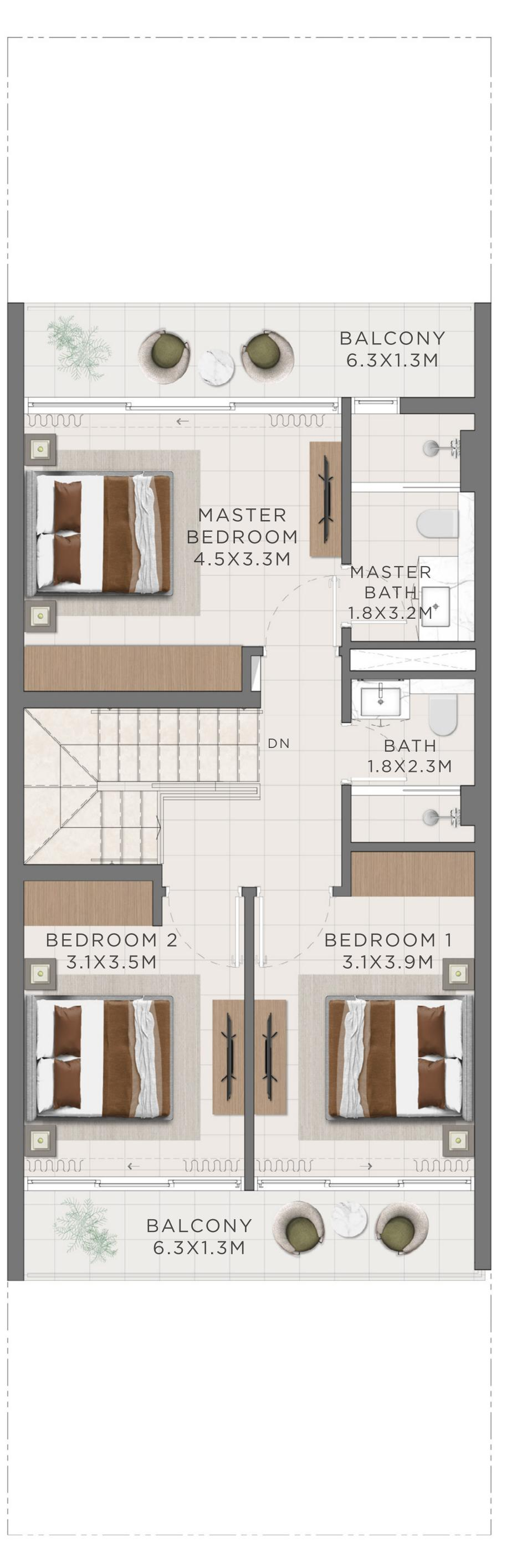
FLOOR PLAN 1. All dimensions are in imperial and metric, and measured from core to change without notice, at developer's absolute discretion. 4. Actual area may vary from the stated area. 5. Drawings not to scale. 6. All images used are for illustrative purposes only and do not represent the actual size, features, specifications, at it's absolute discretion, without any liability whatsoever.

L	AREA
L	AREA

198.06 SQM
199.74 SQM
200.53 SQM
199.72 SQM
199.76 SQM
200.52 SQM



GROUND FLOOR

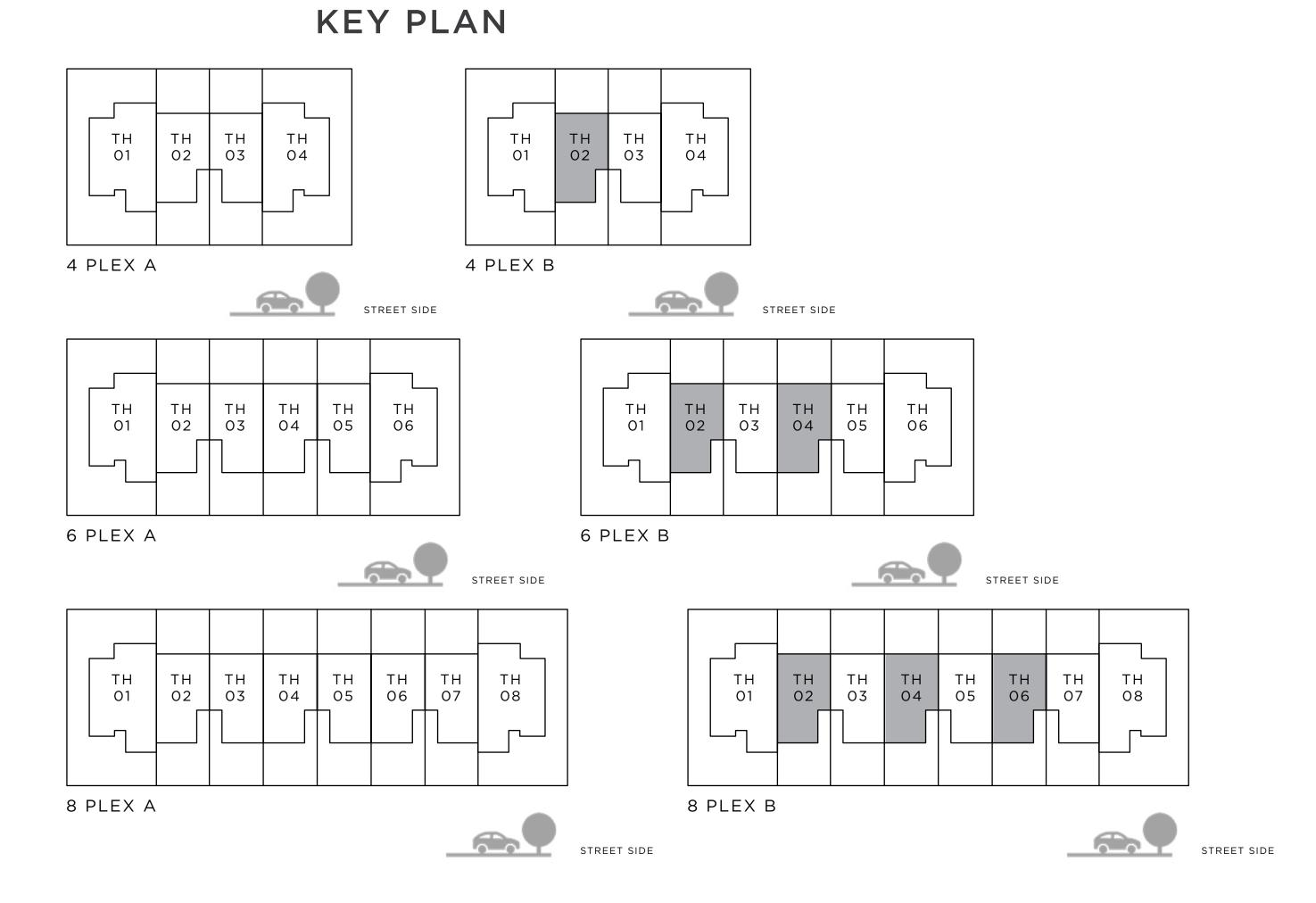




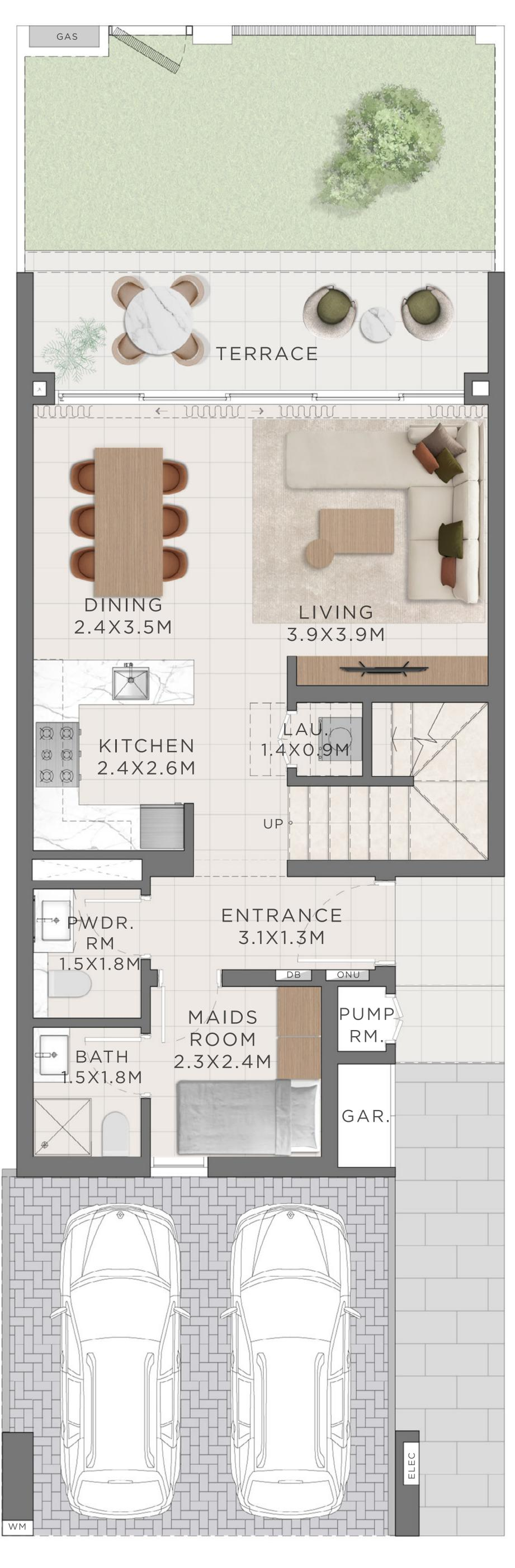


PEARL 3 BEDROOM I B

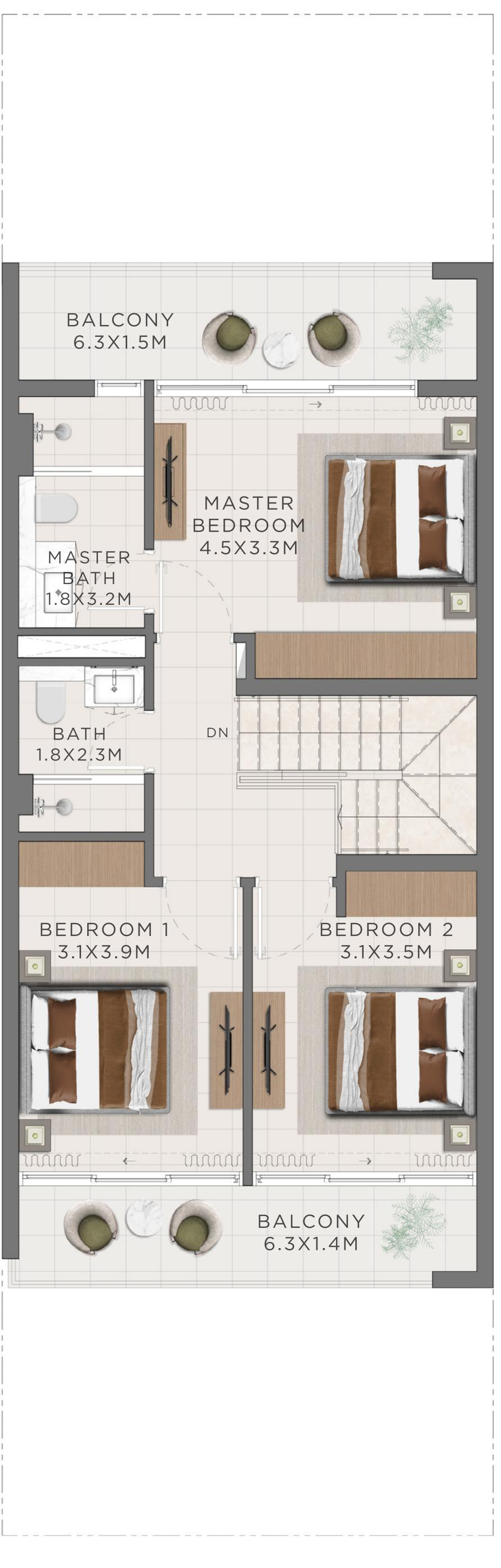
UNIT	TOTAL	AREA
4 PLEX - TH 02	2184.86 SQFT	202.98 SQM
6 PLEX - TH 02	2190.35 SQFT	203.49 SQM
6 PLEX - TH 04	2181.73 SQFT	202.69 SQM
8 PLEX - TH 02	2190.24 SQFT	203.48 SQM
8 PLEX - TH 04	2181.84 SQFT	202.70 SQM
8 PLEX - TH 06	2181.84 SQFT	202.70 SQM



FLOOR PLAN 1. All dimensions are in imperial and metric, and measured from core to change without notice, at developer's absolute discretion. 4. Actual area may vary from the stated area. 5. Drawings not to scale. 6. All images used are for illustrative purposes only and do not represent the actual size, features, specifications, at it's absolute discretion, without any liability whatsoever.

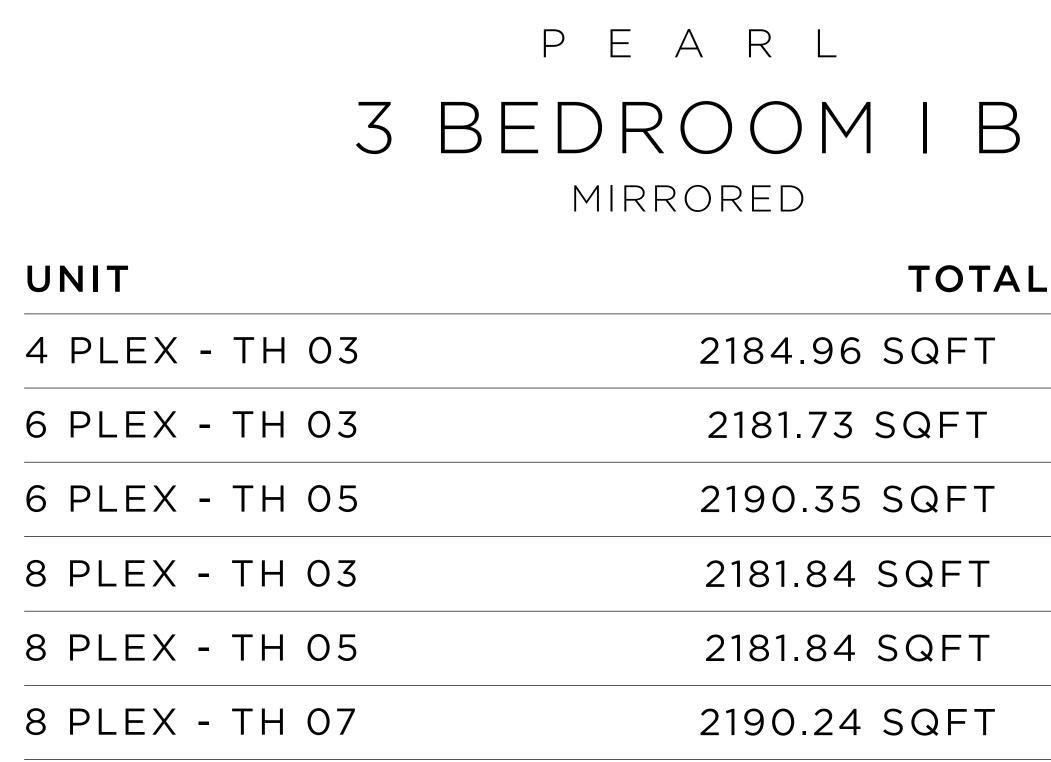


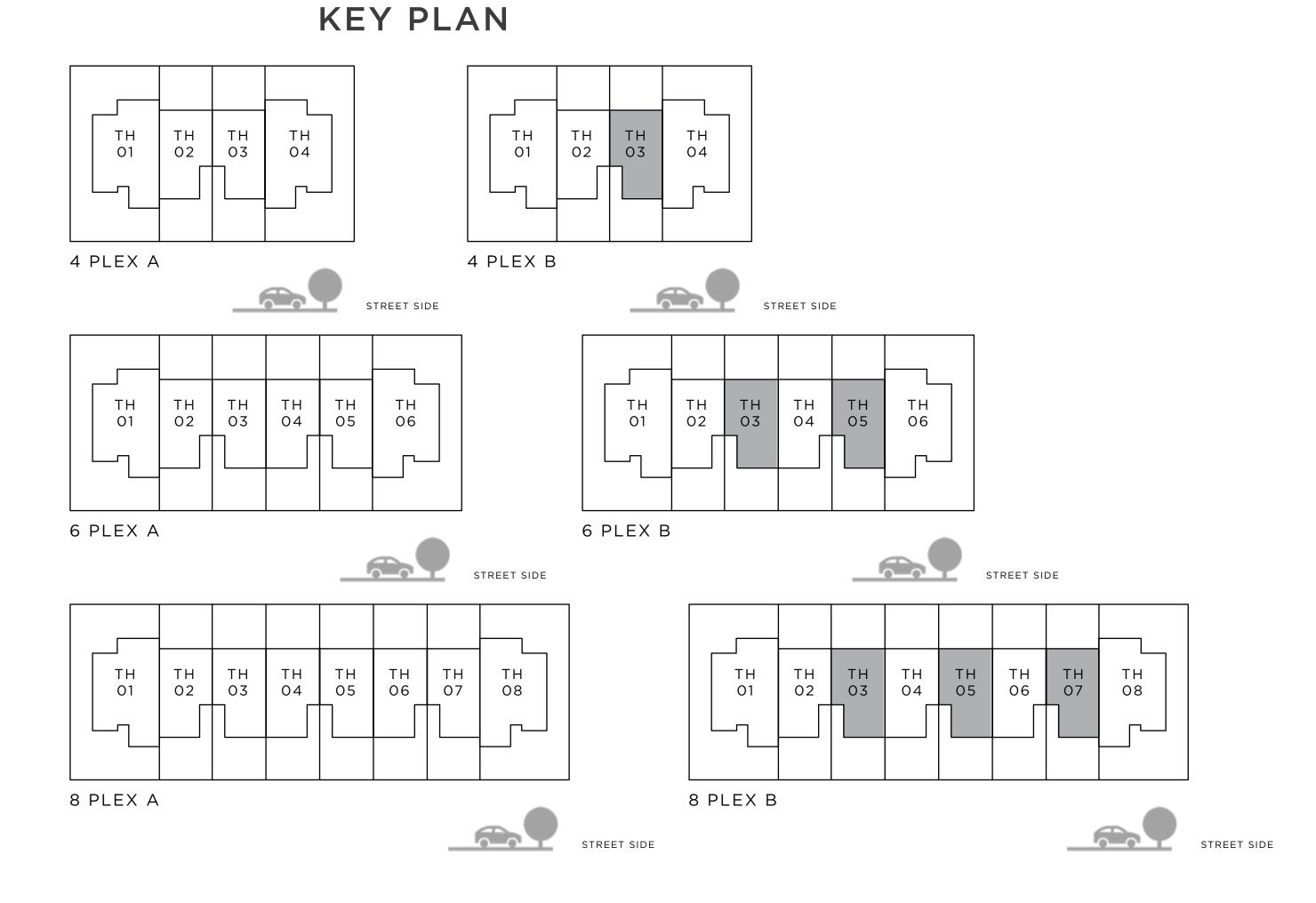
GROUND FLOOR







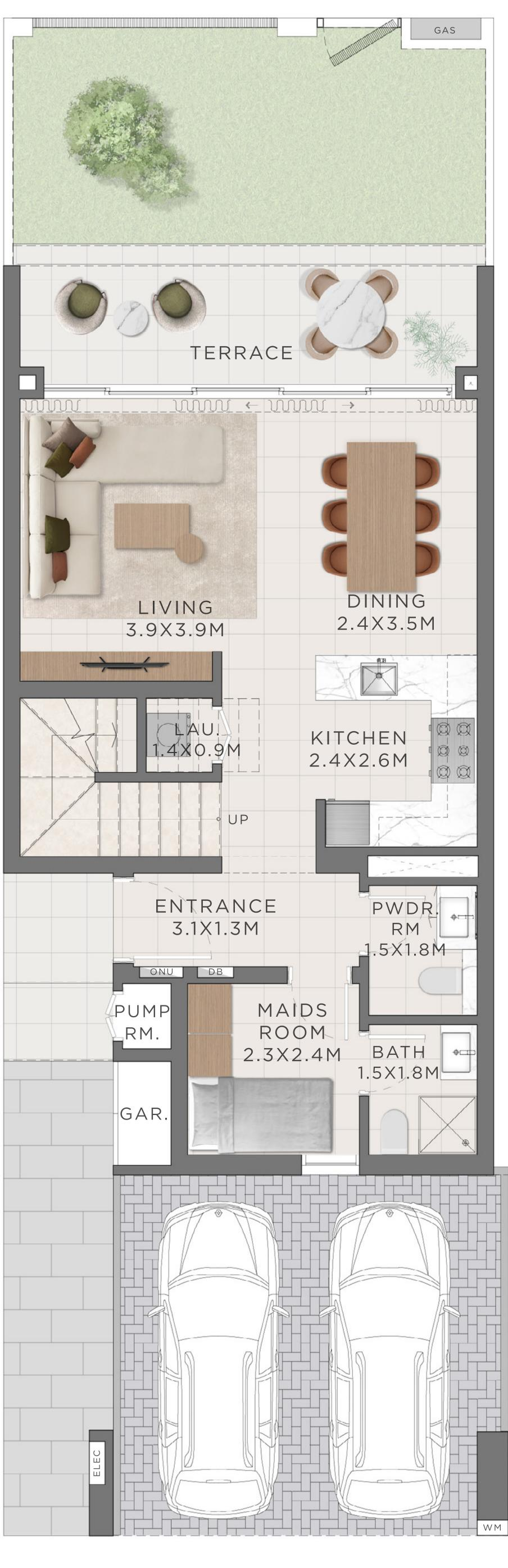




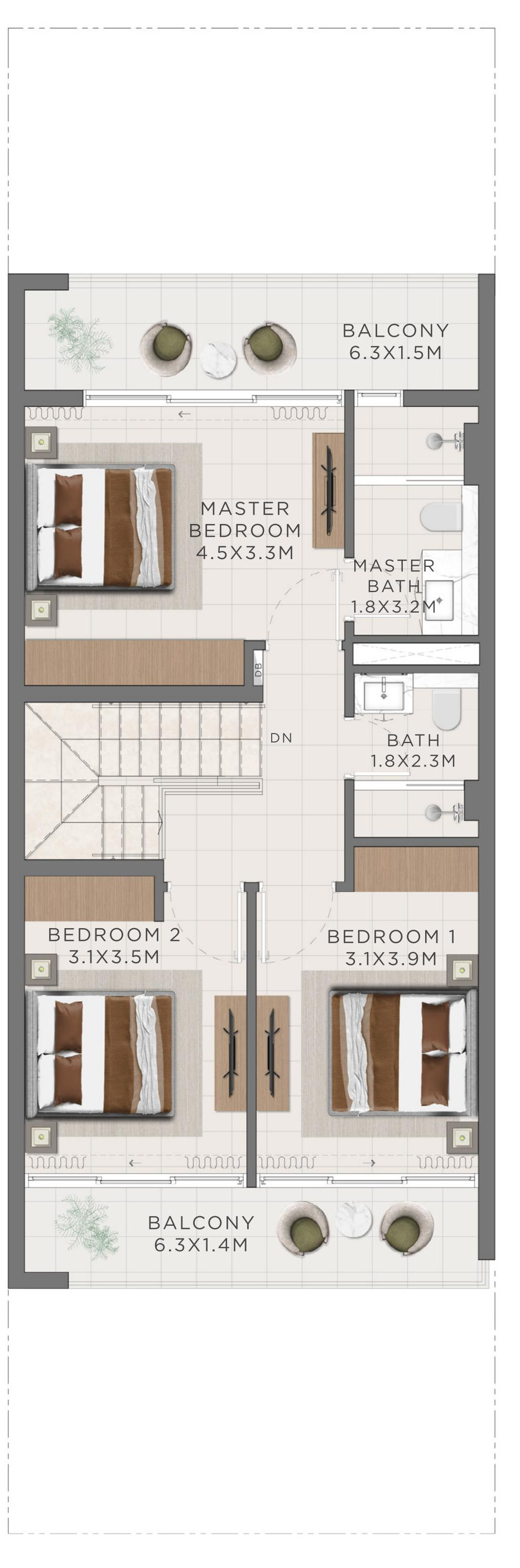
FLOOR PLAN 1. All dimensions are in imperial and metric, and measured from core to change without notice, at developer's absolute discretion. 4. Actual area may vary from the stated area. 5. Drawings not to scale. 6. All images used are for illustrative purposes only and do not represent the actual size, features, specifications, at it's absolute discretion, without any liability whatsoever.

L	-	A	F	२	Ε	Α	

202	.99	SQM
202	.69	SQM
203	.49	SQM
202	.70	SQM
202	.70	SQM
203	.48	SQM



GROUND FLOOR







JADE 4 BEDROOM I A

UNIT	τοτα
4 PLEX 1 - TH 01	2987.95 SQFT
6 PLEX - TH 01	2973.42 SQFT
8 PLEX - TH 01	2976.11 SQFT

KEY PLAN



FLOOR PLAN 1. All dimensions are in imperial and metric, and measured from core to change without notice, at developer's absolute discretion. 4. Actual area may vary from the stated area. 5. Drawings not to scale. 6. All images used are for illustrative purposes only and do not represent the actual size, features, specifications, at it's absolute discretion, without any liability whatsoever.

L	Α	R	Ε	Α	

277.59	SQM
276.24	SQM
276.49	SQM



GROUND FLOOR





JADE 4 BEDROOM I A MIRRORED

UNIT	TOTAL
4 PLEX 1 - TH 04	2987.95 SQFT
6 PLEX - TH 06	2973.42 SQFT
8 PLEX - TH 08	2976.11 SQFT

KEY PLAN



FLOOR PLAN 1. All dimensions are in imperial and metric, and measured from core to change without notice, at developer's absolute discretion. 4. Actual area may vary from the stated area. 5. Drawings not to scale. 6. All images used are for illustrative purposes only and do not represent the actual size, features, specifications, at it's absolute discretion, without any liability whatsoever.





	277.59	SQM
-	276.24	SQM
	276.49	SQM

GROUND FLOOR







PEARL 4 BEDROOM I B

UNIT	τοτα
4 PLEX - TH 01	2791.62 SQFT
6 PLEX - TH 01	2777.09 SQFT
8 PLEX - TH 01	2779.78 SQFT

KEY PLAN



FLOOR PLAN 1. All dimensions are in imperial and metric, and measured from core to core excluding construction tolerances. 2. All materials, dimensions, and drawings are approximate only. 3. Information is subject to change without notice, at developer's absolute discretion. 4. Actual area may vary from the stated area. 5. Drawings not to scale. 6. All images used are for illustrative purposes only and do not represent the actual size, features, specifications, at it's absolute discretion, without any liability whatsoever.

TAL	AREA	

	259.35	SQM
-	258.00	SQM
	258.25	SQM



GROUND FLOOR







4 PLEX 1 - TH 04	2791.62 SQFT
6 PLEX - TH 06	2777.09 SQFT
8 PLEX - TH 08	2779.78 SQFT

UNIT





FLOOR PLAN 1. All dimensions are in imperial and metric, and measured from core to change without notice, at developer's absolute discretion. 4. Actual area may vary from the stated area. 5. Drawings not to scale. 6. All images used are for illustrative purposes only and do not represent the actual size, features, specifications, at it's absolute discretion, without any liability whatsoever.





259.35	SQM
258.00	SQM
258.25	SQM

GROUND FLOOR



